THE NEW 2021

LIMITLESS THRILL. STUNNING LOOKS.

SWIF

LIMITLESS THRILLS NOW IN DUAL TONE

ALL AND A

\$

The all-new range of thrilling Dual-Tone Colour options are designed to help you flaunt the thrill seeker within you.



SWIFT


SWIFT

Choose from any of the Dual-Tone Colour options and unleash the thrill-seeker within you.




LED REAR COMBINATION LAMPS





LED PROJECTOR HEADLAMPS WITH DAY TIME RUNNING LAMPS







POWER MEETS COMFORT What will amplify the excitement even more are the Spacious Rear

Seats and a modern interior design which encourages limitless action from the word go.

Certain parts of the leather upholstery contain man-made materials.

LEATHER^{*} WRAPPED STEERING WITH FLAT BOTTOM DESIGN





COMMAND EVERY ADVENTURE.

When it comes to keeping you connected, it doesn't get better than this. The SmartPlay Studio System and new Coloured Multi-Information Display provides you with all the stats as you barrel around corners.



SMARTPLAY STUDIO







PUSH START-STOP BUTTON






0 20 40 50 Average fuel economy 20.0 km/L Range 400 km 100.0km 100km

D km/L

20°C

12:04

AVERAGE FUEL ECONOMY



POWER & TORQUE



PACKS A PUNCH.

Just press the accelerator and outperform every challenge the road throws at you without ever compromising on fuel efficiency.

ŝ

SWIFT

SW

1000



ADVANCED K-SERIES DUALJET, DUAL VVT ENGINE WITH **IDLE START-STOP TECHNOLOGY**






The 2021 Swift is engineered to give you complete safety and confidence to chase any adventure, without thinking twice.











ABS WITH EBD

ſ



SOLID HEARTECT PLATFORM





SOLID FIRE RED WITH PEARL MIDNIGHT BLACK ROOF



PEARL ARCTIC WHITE WITH PEARL MIDNIGHT BLACK ROOF



PEARL METALIC MIDNIGHT BLUE WITH PEARL ARCTIC WHITE ROOF





PEARL METALLIC LUCENT ORANGE



METALLIC SILKY SILVER



METALLIC MAGMA GREY














FEATURES	Lxi	Vxi	Zxi	Zxi+
TRANSMISSION TYPE	5MT	5MT/5AMT	5MT/5AMT	5MT/5AMT
EXTERIORS		_	_	√
LED Projector Headlamps LED Daylight Running Lamps				√
LED Rear Combination Lamp	√	√	√	√
LED High Mounted Stop Lamp	√	√	√	√
Wheels (Steel/Alloy/Precision Cut Alloy)	Steel	Steel	Alloy	Precision Cut Alloy
Full Wheel Covers	_	√	-	_
Side Turn Indicators on Outside Rear View Mirrors		√	√	√ √ (Roof colour in
Body Coloured Outside Rear View Mirrors	_	√	√	dual tone)
Body Coloured Bumpers	√	√	√	√
Body Coloured Outside Front Door Handles	_	\checkmark	\checkmark	\checkmark
INTERIORS Leather^ Wrapped Steering Wheel		_	√	√
Silver Ornament on Front Door Armrest			√	√
Outside Temperature Display		(AMT only)	√	√
Co-Driver Side Sunvisor with Vanity Mirror	-	√	√	√
Driver Side Sunvisor with Ticket Holder	_	√	√	√
Front Seat Back Pocket (Co-Driver side)		√ (√	√
Chrome Parking Brake Lever Tip IP Ornament		√ √	√ √	√
Gear Shift Knob in Piano Black Finish		√	√	√
Chrome Inside Door Handles	_	√	√	√
Tachometer	_	√	√	√
Front Dome Lamp	√	√	√	√
Multi-Information Display	\checkmark	\checkmark	√	√ (Coloured)
SAFETY & SECURITY				(00.000)
Dual Front Airbags	\checkmark	\checkmark	\checkmark	\checkmark
ABS with EBD and Brake Assist	√	√	√	√
ESP with Hill Hold Assist	_	(AMT only)	(AMT only)	(AMT only)
Reverse Parking Sensors		√ _	√ _	√
Reverse Parking Camera Security Alarm System			-	√
Pinch Guard Power Window (Driver Side)			√	√
Front Seat Belts with Pre-Tensioner and Force Limiter	√	√	√	√
Pedestrian Protection Compliance	√	√	√	√
IsoFix with Child Seat Anchorages	√	√	√	√
Front Fog Lamps			√ √	√
Speed Sensitive Automatic Door Lock Seat Belt Reminder & Buzzer(Driver & Co-Driver Side)		 √	√ √	√
Day and Night Adjustable Inside Rear View Mirror	_	√	√	√
Engine Immobilizer	√	√	√	√
High Speed Alert System*	\checkmark	\checkmark	\checkmark	\checkmark
AUDIO & ENTERTAINMENT				
17.78 cm Touchscreen Smartplay Studio Navigation System with Live Traffic Update (through Smartplay Studio App)			√ √	√ √
AHA Platform (through Smartplay Studio App)			√	√
Voice Command	_	_	√	√
Smartphone Connect (Android Auto and Apple CarPlay)	-	-	√	√
Remote Control (through Smartplay Studio App)		_	√	√
All New Feather Touch Audio System		√		
Steering Mounted Audio & Calling Controls AUX-in, USB & Bluetooth Connectivity		√ √	√ √	√
Door Speakers (4)		 √	√	√
Tweeters (2)		-	√	√
Roof Antenna	√	√	√	√
COMFORT & CONVENIENCE				
Cruise Control		_	-	√
Engine Push Start-Stop Button with Smart Key Auto Headlamps (lead me to vehicle/follow me home)			√ 	√
Automatic Climate Control			√	 √
Manual Air Conditioner with Heater	√	√	-	-
Remote Keyless Entry System	_	√	√	√
Central Door Locking		√	√	√
Auto Down Power Window (Driver Side)		√	√	√
Auto Up Power Window (Driver Side) Power Windows (Front + Rear)			√ √	√
Power & Tilt Steering		√	√ √	√
Manually Adjustable Outside Rear View Mirrors	√	-	-	
Electrically Adjustable Outside Rear View Mirrors	-	√	√	√
Electrically Foldable Outside Rear View Mirrors		-	√	√ (Key Sync)
Electromagnetic Back Door Opener		√	√	√
Rear Defogger Pear Wiper & Washer		-	√ /	√ /
Rear Wiper & Washer Adjustable Front Seat Headrests			√ √	√ √
Adjustable Profit Seat Headrests Adjustable Rear Seat Headrests		- V	√ √	 √
-		1	1	1
Height Adjustable Driver Seat	-	√	√	√
Height Adjustable Driver Seat Gear Shift Indicator		√ (MT only)	√ (MT only)	√ (MT only)

FEATURES	Lxi	Vxi	Zxi	Zxi+			
TRANSMISSION TYPE	5MT	5MT/5AMT	5MT/5AMT	5MT/5AMT			
Driver Side Foot Rest		(AMT only)	(AMT only)	(AMT only)			
60:40 Split Rear Seat			√ (/ (WH Only))	√			
Rear Parcel Shelf		√	√	V			
Luggage Room Lamp			√	V			
				√ √			
Front Accessory Socket	√	√	√				
Low Fuel Warning Lamp	√	√	√	√			
Door Ajar Warning Lamp	√	√	√	√			
Headlamp On Reminder	√	√	\checkmark	\checkmark			
COLOUR VARIANTS				1			
Solid Fire Red with Pearl Midnight Black Roof	-	_	_	√			
Pearl Metallic Midnight Blue with Pearl Arctic White Roof		-	_	√			
Pearl Arctic White with Pearl Midnight Black Roof		-	_	√			
Solid Fire Red	√	√	√	-			
Pearl Metallic Midnight Blue	√	√	√	-			
Pearl Arctic White	√	√	√	-			
Pearl Metallic Lucent Orange	√	√	√	√			
Metallic Magma Grey	√	√	√	√			
Metallic Silky Silver	√	√	√	√			
TECHNICAL SPECIFICATIONS							
Variants		Lxi , Vxi, Vxi AMT, Zxi, ž	zxi AMT, Zxi+. Zxi+AMT				
Seating Capacity			5				
ENGINE			<u> </u>				
Engine Type	Advapaad k	Advanced K Series Duel Lat Duel VA/T Engine with Idle Start Stan Eurotian					
	Advanced r	Advanced K Series Dual Jet, Dual VVT Engine with Idle Start Stop Function					
Fuel Type		Gasoline					
Emission Type		BSVI					
Capacity		1197cc					
Number of Cylinders		4					
Max Power (kW @ rpm)		66 kW @ 6000 rpm					
Max Torque (Nm @ rpm)		113 Nm @ 4400 rpm					
TRANSMISSION							
Туре		5MT /	5AMT				
DIMENSIONS							
Length (mm)		38	45				
Width (mm)		17	35				
Height (mm)		1530 (Unladen)					
Wheelbase (mm)		2450					
Track, Front (mm)		1530 (165/80R14), 1520 (185/65R15)					
Track, Rear (mm)		1530 (165/80R14), 1520 (185/65R15)					
Boot Space (L)		268					
WEIGHT	· ·						
Kerb Weight (kg)		875-905					
Gross Vehicle Weight (kg)		1335					
BRAKES	I						
Front		 Di	sc				
Rear		Disc					
STEERING		Di					
Power Steering Type			stric				
Turning Radius (m)		Electric 4.8					
		4	.0				
SUSPENSION							
Front		Mac Pherson Strut					
Rear		Torsior	n Beam				
TYRE SIZE							
Steel		Lxi , Vxi, Vxi AMT : 165/80 R14					
Alloy**		Zxi, Zxi AMT, Zxi+, Zxi+AMT : 185/65 R15					

*Certain parts of the leather upholstery contain man-made materials





*As certified by Test Agency Under Rule 115 (G) of CMVR 1989.

Terms & Conditions:

Terms & Conditions: Maruti Suzuki India Limited reserves the right to change without notice - price, colours, equipment specifications, variants and also to discontinue models. Accessories and features shown in the pictures may not be part of standard equipment. "Spare tyre wheel material is steel & spare tyre is 165/80 R14. For variant specific features, refer to the equipment list. Colours shown may vary from actual body colours due to printing on paper. As certified by Test Agency under Rule 115 of CMVR, 1989. "The speed alert system gives audible warning for alert of over-speed to driver. When vehicle speed exceeds about 80 km/h, primary level warning with two beeps will sound every minute. When the vehicle speed exceeds about 120 km/h, secondary level warning with continuous beeps will sound. If the vehicle speed is slowed down to about 118 km/h, primary warning will resume. If the vehicle is slowed down to about 78 km/h, precide alert warning will stop. This buzzer does not indicate any mediate functions in vehicle. km/h, speed alert warning will stop. This buzzer does not indicate any malfunction in vehicle. Images for illustration purposes only